

QUICK GUIDE

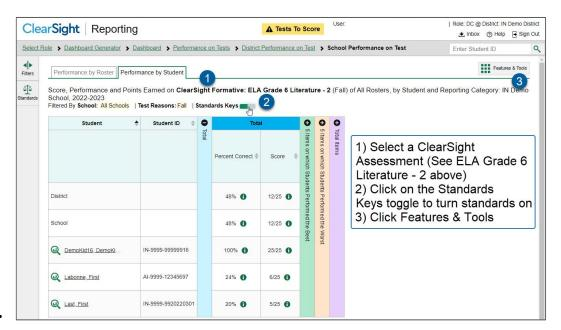
ClearSight Formative Reports: Results in Order by Standard



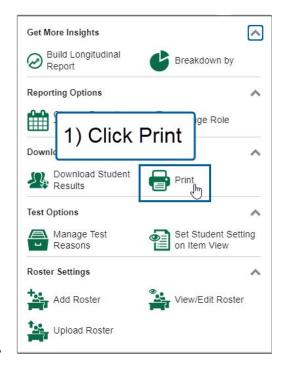


Make the Most out of ClearSight Formative Reports

In Reporting:



1.

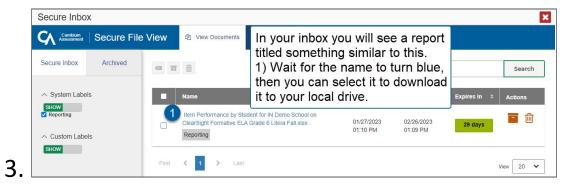


Zoom Level (Display only) Normal Report Options Summary Only Summary and Item Scores **Print Options** 1) Select Summary O Print and item Scores O Save to PDF 2) Select Save to Excel Save to Excel 3) Click Confirm O Save to CSV *The data in this report will be exported to a comma eparated value document Confirm Cancel

3.



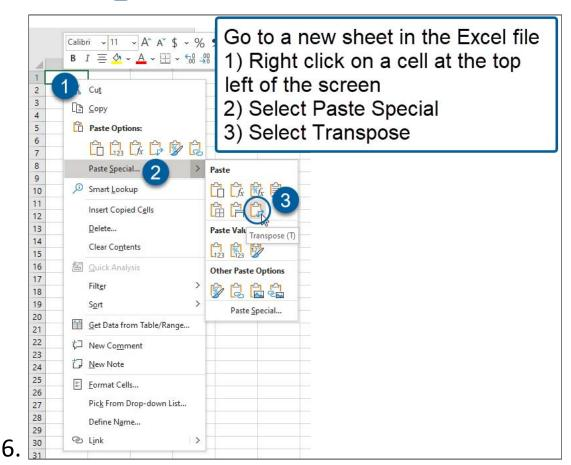


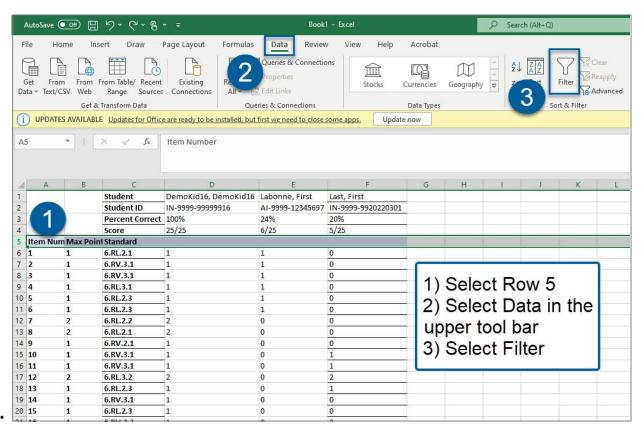


Score, Performance and Points Earned on ClearSight Formative: ELA Grade 6 Literature - 2 (Fall) of All Rosters, by Student and Reporting Category: IN Demo School, 2022-2023 5 Aggregate Comparisons Item Number 12 **Max Points** Aggregate Group Na IN Demo District 6.RL.2.1 6.RV.3.1 6 RV 3 1 6 RL 3 Highlight Rows 14 through the 10 School IN Demo School 48% 12/25 0.67 last row in the Excel that has data. Do Ctrl+C or Copy Max Points 6.RL.3. 17 DemoKid16, DemoKid16 IN-9999-9999916 18 Labonne, First AI-9999-12345697 25/25 6/25 24% 19 Last, First

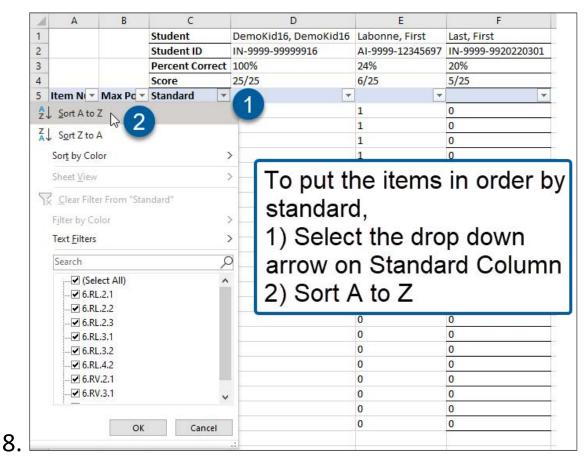
Cambium Assessment

ClearSight









Points possible per item DemoKid16, DemoKid16 Labonne, First Student IN-9999-999999 Student ID Standards, now in order Percent Correct 100% Sequence of item Score 25/25 by standard so you can Item N ▼ Max Pc ▼ Standard on test. Sort by this 6.RL.2.1 view performance by column to see items 6.RL.2.1 6.RL.2.2 standard on this test in order again 22 10 5 6.RL.2.3 6.RL.2.3 12 13 6.RL.2.3 1 13 15 6.RL.2.3 14 4 6.RL.3.1 15 17 6.RL.3.1 6.RL.3.2

9.